# Sweet Science Diabetic Emergencies



Dr. Chris Houk


Pediatric Endocrinologist

Children's Hospital of Georgia

## Diabetic Emergencies

- Hypoglycemia/Insulin Reaction
- Diabetic Ketoacidosis
- Diabetic Coma





# Hypoglycemia (Insulin Reaction)

- Abnormally low blood glucose level, usually defined as less than 70, although level for infants and toddlers differs for safety.
- Determination of mild/moderate/severe based on level of function of patient, need for assistance and degree of intervention required to correct hypoglycemia

# Possible Causes of Hypoglycemia in Type 1 Diabetics

- Too much insulin
- Too little food
- More exercise/physical activity than usual
- Remember that episodic borderline (55-70)
   hypoglycemia part of well controlled diabetes
- Excessive alcohol consumption

### Signs/Symptoms of Hypoglycemia

- Pale
- Weak
- Shaky
- Palpitations
- Anxious
- Sweaty/Clammy
- Irritable
- Hungry



https://www.cornerstones4care.com/content/dam/nni/cornerstones4care/pdf/content/Tracking/LowBlood Sugar.pdf

## Treatment of Hypoglycemia









Cold & Clammy: Need Some Candy

### Conscious & Can Swallow

#### "Rule of 15":

- 1. Give 15g of fast acting carbs.
- 2. Wait 15 min.
- 3. Recheck blood glucose.
- 4. If BG not coming up, repeat.

Rule of thumb-15g carbs will cause increase of 25-50mg/dL in BG.


Goal: to achieve BG >100mg/dL.

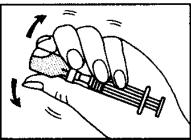
### Unconscious or Unable to Swallow

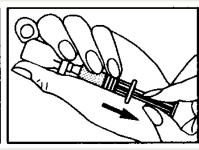
If lethargic, disoriented, unconscious, unable to swallow:


- 1. Give ½ mg Glucagon IM (1/2 of full syringe) Baqsimi nasally, or Gvoke syringe.
- 1. Position on left side.
- 2. Call 911.
- 3. Notify parent.
- 5. Monitor glucose
- 6. Encourage eating when aroused
- 7. Can repeat Glucagon after 10-15min.

## Glucagon Emergency Kit











Lilly iPhone App will allow you to practice and show others how to use glucagon.

## **BAQSIMI**



### **GVOKE**



## Hyperglycemia



- High blood sugar. Defined differently for different individuals
- Typically >300 is uniformly considered excessive.
- Fasting blood glucose 126 or higher, although children with Type 1 Diabetes have a target that is often higher, especially infants and toddlers.

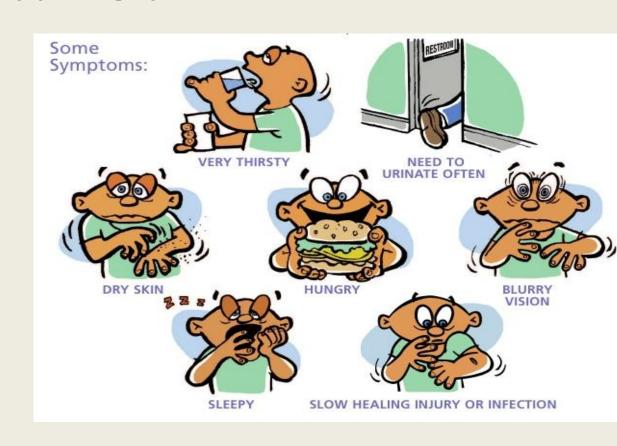
www.mayoclinic.org/diseases-conditions/diabetes/basics/.../con-20033091

### Hyperglycemia Causes:

- Excess carbohydrates relative to insulin dose
  - Carb count incorrect
  - Inadequate insulin dose
- Improper injection technique
- Medications such as Steroids
- Physiological stress
  - Surgery
  - Illness
  - Emotional)
- Lack of physical activity;

## Signs/Symptoms of Hyperglycemia

- Polydipsia
- Polyuria
- Blurry vision
- Fatigue
- Headache
- Hungry



https://www.novomedlink.com/content/dam/novonordisk/novomedlink/resources/generaldocuments/HighBloodSugar\_EG.pdf

## Treatment of Hyperglycemia



- Correction insulin at meals, bedtime, and other times depending on needs
- Needs determined by:
  - Timing of last insulin dose
  - Activity
  - Illness.



### Untreated sick days can lead to DKA.



Sick days often require MORE insulin for correction. Do NOT skip long-acting insulin.

## Sick Day Plan

Use with any signs/symptoms of illness...fever, nausea, vomiting.

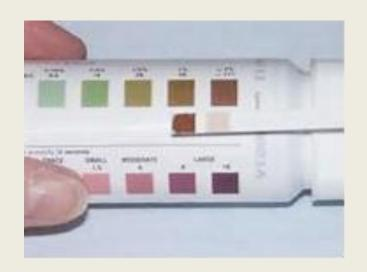
## Ketones are the problem not the high sugar.

Do NOT skip long-acting insulin.

### Ketones

- A fuel compound that includes acetone and aceto-acetic acid. They are formed in states of starvation or in conditions, such as diabetes, in which insulin doses are low or absent.
- Ketones have a characteristic odor and high levels cause nausea and vomiting.
- Very high ketones cause the blood to become acidic leading to DKA

### Checking for Ketones





Check ketones with belly pain, nausea, vomiting, fever every void (about every 2 hours) or until they resolve

### **Ketones: Small or Less**

If ketones are Trace or Small/(15 or less) on urine ketone stick, or 0.6mmol/L or less (serum):

- Check ketones every void while sick.
- Continue usual diabetes care with above addition.
- Pink, Drink, and Play.

### Ketones: Moderate/Large

 If ketones are MODERATE to LARGE/40 + or blood ketones are > 0.6mmol/L use ketone protocol.

- Insulin eliminates ketones
- To eliminate ketones, extra insulin must be given. (Remember, ketones are the problem, not the high blood sugar.)

### **Ketone Protocol**

- 1. Give shot of Apidra/Humalog/Novolog. Call office for first dose (and second dose if large ketones continue). Use correction factor to determine dose if ketones are declining.
- 2. Give sugared fluids (regular soda, & juice) based on age. Drinking SUGARED fluids creates hyperglycemia so extra insulin can be given.

2 - 4 years old: 10-12 oz. per hour

5 + years old: 14-16 oz. per hour

Teenager: 24-36 oz. per hour

- 3. Recheck blood sugar (and ketones) 2 hours after giving insulin.
  - -If ketones are trace/small (15), return to usual diabetes care.
  - -If ketones are moderate (40) or greater repeat sugared fluids and insulin doses every 2 hours until ketones resolve.
- 4. If child has: difficulty staying awake, heavy breathing, cannot tolerate fluids, hypoglycemia, severe chest/stomach pain then should be sent to the emergency room or call 911 immediately.



- Diabetic Keto-Acidosis (DKA) is a potentially lifethreatening acute complication of diabetes characterized by:
  - High ketones
  - High blood sugar (usually)
  - Acidosis
- DKA is caused from the build-up of ketones (fatty acids) in the blood stream and does not result from prolonged high blood sugars.
- DKA always develops because of insufficient insulin

### Diagnosis of DKA

- Approximately 25% of new diagnoses present in DKA, especially in younger patients (nearly 100% in those < 2 years of age).
- Recurrent DKA is always due to inadequate insulin, which typically means insulin omission.

DKA mortality ~ 0.5%

Cerebral Edema (CE) occurs in 1% of DKA and is the major cause of mortality

In those with CE:  $^{\sim} 1/3^{rd}$  expire,  $^{\sim} 1/3^{rd}$  have permanent neurological injury,  $^{\sim} 1/3^{rd}$  recover without deficit.

Wolfsdorf, Joseph, et al. Diabetic Ketoacidosis in Infants, Children, and Adolescents A consensus statement from the American Diabetes Association. Diabetes Care, May 2006, emed.unm.edu/pem/education/pdf/diabetic-ketoacidosis.pdf. Accessed 2 Sept. 2017.

### Increased risk of DKA at Diagnosis in:

- Young age (<5 years)</li>
- Lower income
- Lower parental education
- Lack of health insurance



## Increased DKA Risk in Known diabetics with:

- Poor metabolic control (elevated A1c)
- Previous episodes of DKA
- Peripubertal & adolescent girls
- History of depression, other psych disorders
- Unstable family
- Limited access to medical services
- Insulin pump use

### Causes of DKA

Absolute Insulin deficiency
 Diabetes not suspected & diagnosis delayed

Relative Insulin deficiency
 Physiological stress causing
 hyperglycemia without use of additional insulin

DKA is caused by a decrease in circulating insulin associated with increase in counter regulatory hormones such as glucagon, catecholamines, growth hormone, and cortisol.

Progressive dehydration, acidosis, electrolyte imbalance cause worsening clinical state --- Like a hamster on the wheel --- until the cycle is broken with insulin and careful replacement of fluids and electrolytes (potassium, sodium, and phosphate), a self-perpetuating cycle of metabolic decompensation worsens.

Wolfsdorf, Joseph, et al. *Diabetic Ketoacidosis in Infants, Children, and Adolescents A consensus statement from the American Diabetes Association. Diabetes Care, May 2006, emed.unm.edu/pem/education/pdf/diabetic-ketoacidosis.pdf. Accessed 2 Sept. 2017.* 

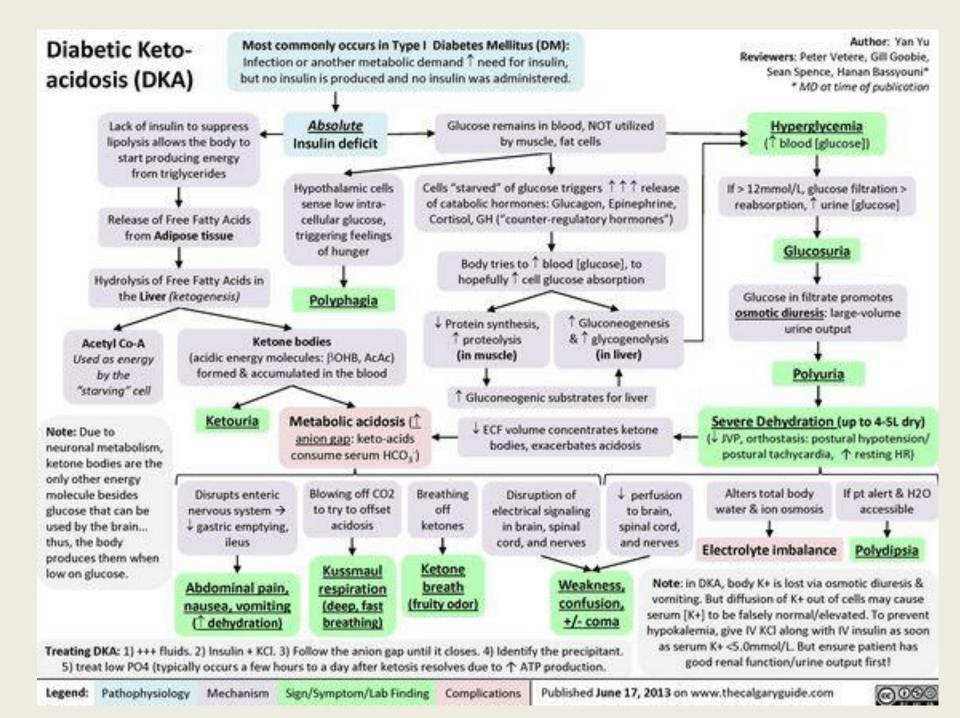


### Treatment of DKA

- Insulin
- Careful fluid & electrolyte replacement

## Signs/Symptoms of DKA

- Abdominal pain
- Dry mouth
- Weakness
- "Fruity" breath
- Chest pain
- Kussmaul Breathing (deep breathing not necessarily rapid)



### Dangers of DKA

- Cerebral edema
- Permanent neurologic injury
- Death

DKA severity is defined by degree of acidosis.

### Diabetic Coma

• What is the cause?

- High blood sugar with untreated DKA?
- Low blood sugar without treatment?

 Treatment depends on the cause. If in doubt and no way to check blood sugar or ketones, treat as hypoglycemic.

## Questions ???



- Wolfsdorf, Joseph, et al. Diabetic Ketoacidosis in Infants, Children, and Adolescents A consensus statement from the American Diabetes Association. Diabetes Care, May 2006, emed.unm.edu/pem/education/pdf/diabetic-ketoacidosis.pdf. Accessed 2 Sept. 2017.
- (n.d.). Retrieved September 03, 2017, from <a href="http://medical-dictionary.thefreedictionary.com/Ketones">http://medical-dictionary.thefreedictionary.com/Ketones</a>
- Http://www.merckmanuals.com/professional/endocrine-and-metabolic-disorders/diabetes-mellitus-and-disorders-of-carbohydrate-metabolism/diabetic-ketoacidosis-dka. (n.d.).
- (n.d.). Retrieved September 03, 2017, from <a href="https://www.cornerstones4care.com/content/dam/nni/cornerstones4care/pdf/content/Tracking/LowBloodSugar.pdf">https://www.cornerstones4care.com/content/dam/nni/cornerstones4care/pdf/content/Tracking/LowBloodSugar.pdf</a>
- (n.d.). Retrieved September 03, 2017, from https://www.novomedlink.com/content/dam/novonordisk/novomedlink/resources/generaldocuments/HighBloodSugar\_EG.pdf
- "Diabetic Ketoacidosis in Infants, Children, and Adolescents A consensus statement from the American Diabetes Association." Www.thecalgaryguide.com, 17 June 2013. Accessed 3 Sept. 2017.